





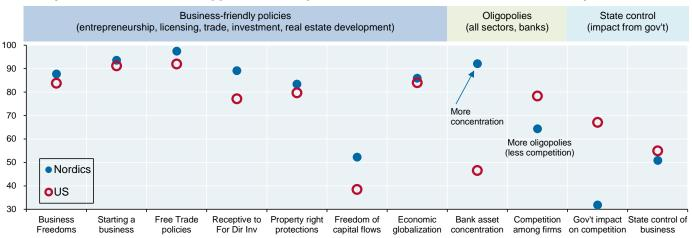
# Lost in Space: The Search for Democratic Socialism in the Real World, and how I ended up halfway around the globe from where I began

Executive Summary. With the first Democratic debate coming up this week, I thought it was a good time to share the following analysis. At the California Democratic Party Convention earlier this month, the former two-term Governor of Colorado was booed for saying that "socialism is not the answer". The crowd has company: recent surveys cite US college students having more favourable views of socialism than capitalism. When asked about failed 20<sup>th</sup> century socialist experiments, respondents insist they're talking about *democratic* socialism instead. Fair enough, but before the world's largest economy adopts democratic socialism, let's see how it's working out elsewhere. **That's where it gets murkier**: such societies are not easy to find.

Some point to Nordic countries as democratic socialism in action, but some Nordics object to this, such as Danish Prime Minister Rasmussen: "Some in the US associate the Nordic model with some sort of socialism. Therefore, I would like to make one thing clear. **Denmark is far from a socialist planned economy. Denmark is a market economy**". Our models back him up: while Nordic countries have higher taxes and greater redistribution of wealth, Nordics are just as business-friendly as the US if not more so. Examples include greater business freedoms, freer trade, more oligopolies and less of an impact on competition from state control over the economy. And as explained on page 6, while Nordics raise more taxes than the US, the gap usually results from regressive VAT/consumption taxes and Social Security taxes rather than from progressive income taxes.

The bottom line: copy the Nordic model if you like, but understand that it entails a *lot* of capitalism and pro-business policies, a *lot* of taxation on middle class spending and wages, minimal reliance on corporate taxation and plenty of co-pays and deductibles in its healthcare system.

### On many measures, the Nordic approach to the private sector is even more business-friendly than the US



Sources: World Bank, OECD, World Economic Forum, Fraser Institute, KOF Institute of Switzerland and WSJ. Y axis shows relative ranking on a 0-100 scale with 100 = highest rank except for bank asset concentration, which is measured as % of industry assets for the 5 largest banks. JPMAM, 2019.

### Who pays for Nordic entitlement programs? Everyone, particularly the middle class

Consumption, Social Security and Payroll Taxes as % of GDP

	Sw eden	<u>Finland</u>	<u>Netherlands</u>	Norw ay	<u>Denmark</u>	<u>US</u>
	27.0	26.3	25.1	22.3	14.9	10.6
_						

Source: OECD, 2018

<sup>&</sup>lt;sup>1</sup> Prime Minister Lars Lokke Rasmussen, Local.DK, November 1, 2015







With Nordic countries firmly rooted in capitalism and free markets, if I wanted to find examples of democratic socialism in practice, **I'd have to look elsewhere**. I broadened my search and looked for countries that, relative to the US, are characterized by<sup>2</sup>:

- Higher personal and corporate tax rates, and higher government spending
- More worker protections restricting the ability of companies to hire and fire, and less flexibility for companies to set wages based on worker productivity and/or to hire foreign labor
- More reliance on regulation, more constraints on real estate development, more anti-trust enforcement and more state intervention in product markets; and a shift away from a shareholder-centric business model
- More protections for workers and domestic industries through tariff and non-tariff barriers, and more constraints on capital inflows and outflows

I couldn't find any country that ticked *all* these democratic socialist boxes, but I did find one that came close: **Argentina,** which has defaulted 7 times since its independence in 1816, which has seen the largest relative standard of living decline in the world since 1900, and which is on the brink of political and economic chaos again in 2019. Here my journey ended, halfway around the world from Scandinavia where it began. A real-life proof of concept for a successful democratic socialist society, like the Lost City of Atlantis, has yet to be found.

Michael Cembalest
JP Morgan Asset Management



## Supporting charts and tables

Nordic Countries: The Basics	рЗ	
Nordics: Market economies that are just as business-friendly as the US	p4-5	
Nordics: More taxation, with a heavy emphasis on taxation of middle class wages/spending	р6	
Nordics: More government spending, redistribution of income and worker protections		
Argentina's Fall from Grace, 1913 to 2018	р9	

<sup>&</sup>lt;sup>2</sup> Sources include the World Bank, OECD, World Economic Forum, Fraser Institute, Swiss KOF Institute and WSJ.

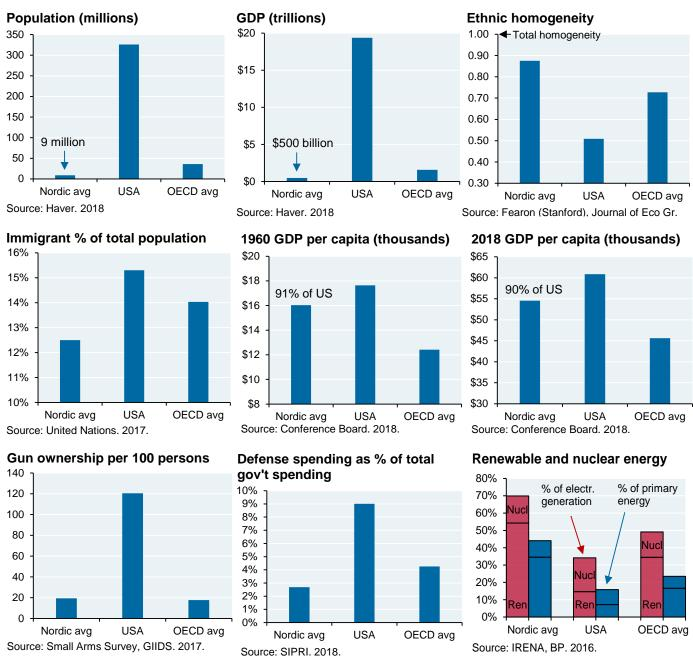






### **Nordic countries: The Basics**

For this exercise, we define Nordic countries as Sweden, Finland, Norway, Denmark and the Netherlands given common features of their economies<sup>3</sup>. Compared to the US, the average Nordic country is very small in terms of population and GDP, more closed to immigration, and very ethnically homogenous. Nordic per capita GDP was ~90% of US levels in both 1960 and 2018, so whatever model the Nordics adopted in the 1970's, their relative wealth didn't change much. Nordic countries rank high on surveys of prosperity and happiness; key differences vs the US include lower concerns about safety and security (see gun ownership rates below), lower defense spending (allows for more social programs) and lower concerns about environmental damage (Nordics rely more on renewable energy and nuclear power as a % of electricity generation and of primary energy use).



<sup>&</sup>lt;sup>3</sup> We could have included Iceland, but since its population is only 330k and its GDP is roughly the same as Fort Wayne Indiana, we decided to leave it out.

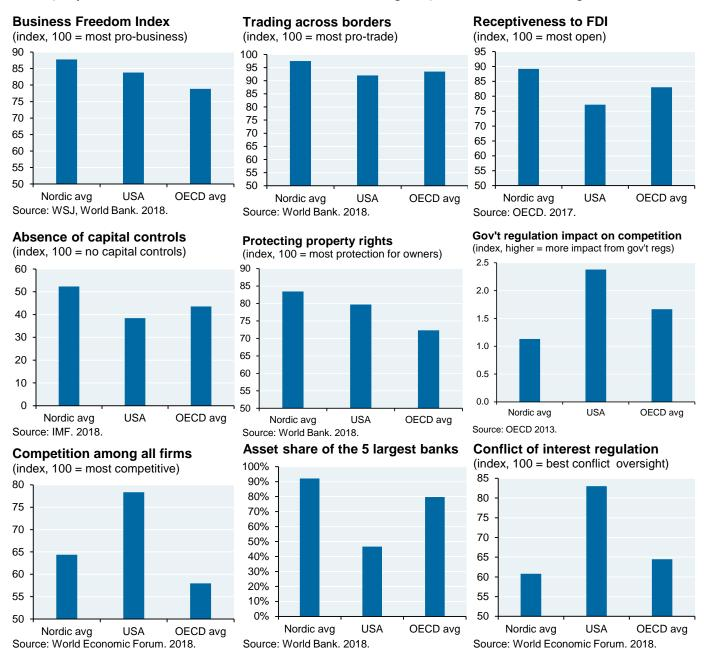






# The Nordics: Market economies that are just as business-friendly as the US

Nordic countries rank even higher than the US with respect to "Business Freedoms", which include streamlined regulations for new businesses creation, and the ease and cost of obtaining licenses and real estate development permits. Nordic countries are also *more* open to free trade than the US (this was true even before Trump's tariff barriers), are *more* open to foreign direct investment and apply fewer capital controls. Nordics also very protective of physical and intellectual property rights, and the adverse impact of Nordic government regulation on competition is lower than in the US<sup>4</sup>. Also, consider ways that Nordic countries are even *more* friendly to "management" than the US: Nordics allow *more* market dominance by large firms, and greater consolidation in banking. Furthermore, the US scores higher than Nordic countries with respect to overseeing management misuse of corporate assets (referred to as "Conflict of Interest Regulation"), which incorporates transparency of related party transactions, access to evidence and allocation of legal expenses in shareholder litigation.



Measured across energy, transport, water, telecom, professional services and retail distribution.

Denmark

Sweden

Norway

Finland

Netherlands

United States





Another sign that Nordic countries are not following a democratic socialist model: Nordic "state control" is similar to US levels. As part of its assessment of competitive forces, the OECD analyzes the extent of state control and government regulation. One method shows that Nordic governments exercise even less state control over the economy than the US, while another shows that over time, government regulation affecting competition in critical network sectors in Nordic countries has converged to US levels<sup>5</sup>. Either way, it's clear from this data that the state control principles of democratic socialism (i.e., replacing private ownership with collective ownership of the means of production) are very much at odds with the Nordic free-market model.

5.5

5.0

4.5

4.0

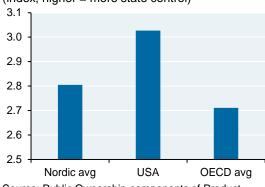
3.5

3.0

2.5 2.0

1.5

# State control of the economy (index. higher = more state control)



Source: Public Ownership components of Product Market Regulation State Control (PMR), OECD 2013.

1.0 1990 1995 2000 2005 2010

Source: Regulation in Energy, Transport and Communications (ETCR) component of Non-Manufacturing Regulation Indicator (NMR), OECD. 2013.

Competitive distortion induced by government regulation

(index, higher = more distortion resulting from government controls)

Public Ownership components of OECD Product Market Regulation State Control Indicator

- Share of 30 sectors in the economy in which the state owns at least one firm
- Extent of gov't ownership of the largest firms across six network sectors: electric, gas, rail transport, air transport, postal service and telecom
- Existence of gov't special voting rights in privately owned firms, and constraints on the sale of the gov't share of publicly controlled firms
- Competitive advantage conveyed to state owned enterprises that is not available to private firms; insulation of SOEs from market discipline

Energy, Transport and Communication component of OECD Non-Manufacturing Regulation Indicator

This measure covers seven network sectors (telecom, electricity, gas, mail, air transport, rail transport, and road transport):

- Entry regulation: legal conditions concerning new market entrants, legal limitations on the number of competitors allowed in the sector, terms and conditions for third party access, extent of choice of suppliers for consumers, restrictiveness of licensing systems
- Public ownership: extent of gov't ownership in the largest energy, transport and communication firms
- Vertical Integration: degree of vertical separation between different segments of rail transport and energy sectors
- Market Structure: a measure of de-facto competition assessing (for example) the market share of the largest company within a given sector, or the total market share of new entrants

<sup>&</sup>lt;sup>5</sup> The OECD's PMR and ETCR indicators have been used by researchers to assess the impact of gov't policies on the economy. For example, higher PMR/ETCR indicators are associated with abnormal and suboptimal profit persistence for certain firms, lower capital stock expansion and lower productivity growth. For the US, the PMR and ETCR are measured with respect to New York State. PMR indicators also portray EU countries as more regulation-intensive than they actually are, as they fail to fully take into account the benefit of streamlined regulations related to the EU internal market, according to Pelkmans (2010).



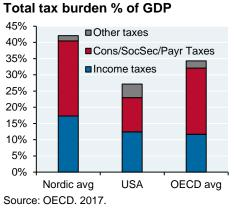


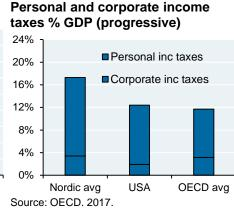


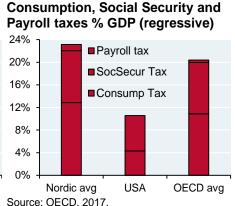
## The Nordics: a higher tax burden, on everyone

The Nordic tax burden is among the highest in the world, but to be clear, Nordic reliance on regressive VAT, Social Security and Payroll taxes accounts for much more of the tax revenue gap vs the US than progressive income taxes on households and corporations<sup>6</sup>. In other words, the Nordic model is **highly reliant on taxing lower and middle class spending and wages**.

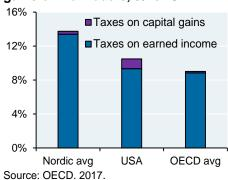
Note how corporate taxes contribute just 2%-3% of GDP in both the Nordics and the US, and how little Nordic countries rely on taxing capital gains of individuals, regardless of income levels. Finally, some Nordic estate tax rates are actually zero, with an average of 11% compared to US estate tax rates of 40%.

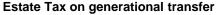


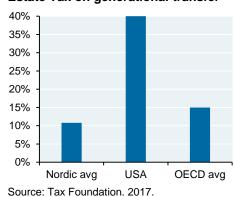




Taxes on earned income & capital gains of individuals, % of GDP







<sup>&</sup>lt;sup>6</sup> Social Security taxes in the Netherlands and Denmark are based on a single rate applied up to an income cap (as in the US), or a fixed amount irrespective of income; such taxes are regressive. Other Nordic Social Security taxes apply a single fixed rate without a cap; these taxes are at best proportional, and not progressive. Furthermore, while personal income taxes in Norway/Netherlands are progressive (as in the US), in Sweden and Denmark, a flat municipal tax makes up a very large component of personal income taxes, substantially reducing their progressivity.

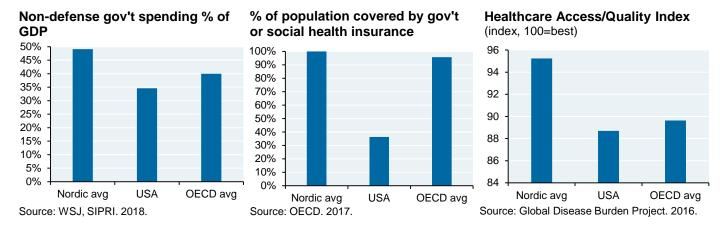






# The Nordics: more government spending on healthcare and education, greater redistribution of income and more worker protections

Higher Nordic tax revenues support more gov't spending on programs such as state-sponsored healthcare and education. On healthcare, Nordic quality and access are among the highest in the world. However, Nordic healthcare systems differ from US "Medicare for All" proposals: all five Nordic National Health Plans require patient co-payments (four of which are not contingent on the patient's economic condition), and the three largest Nordic countries require deductibles before the gov't pays for anything. This is consistent with a broader OECD trend of public plans shifting burdens onto patients. Furthermore, Nordic healthcare systems have extensive prescription drug guidelines, prescription tracking and volume monitoring, which often result in less plentiful and immediately available drugs compared to US Medicare.



### Cost-sharing and cost-containment policies in Nordic and US healthcare systems

	Use of copayment	Does copay depend on socio- economic condition	Patient deductible required	Prescription drug guidelines	Prescription pattern and volume monitoring
Denmark	Yes	No	Yes	Yes	Yes
Finland	Yes	No	No	Yes	Yes
Netherlands	Yes	No	Yes	Yes	Yes
Norway	Yes	Yes	No	No	Yes
Sweden	Yes	No	Yes	Yes	Yes
<b>US Medicare</b>	Yes	No	Yes	No	No

Source: "Cost-Sharing Strategies Used within Publicly-Funded Drug Plans in the OECD", Manns et al, PLoS ONE, 2014

7

<sup>&</sup>lt;sup>7</sup> Access to healthcare services for diseases considered preventable (vaccine-preventable and infectious diseases; cancers, cardiovascular disease, and diabetes; and gastrointestinal conditions such as appendicitis).

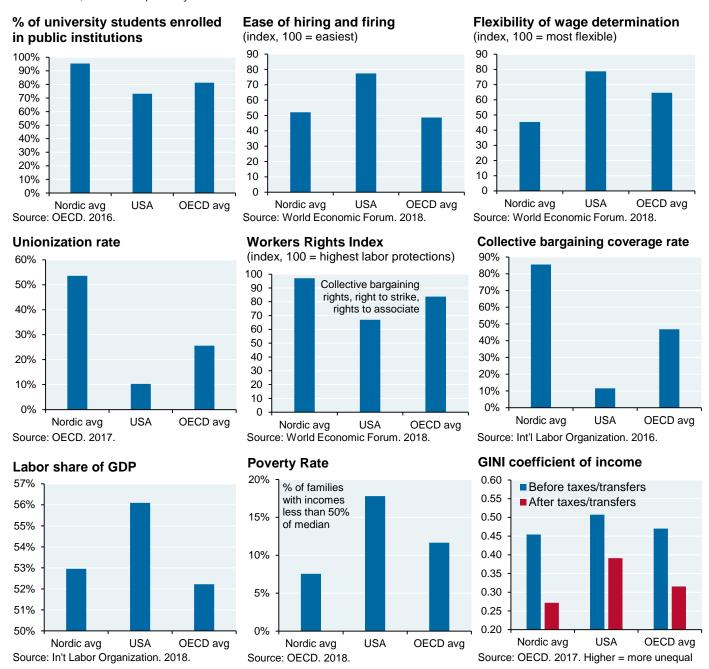






On education, tuition costs at Nordic universities are ~10% of US *public* university costs, and even lower when compared to US *private* university costs. Nordic countries also provide workers with greater protections regarding the ease with which companies can hire/fire, set wages based on productivity, unilaterally set redundancy costs and hire foreign labor. Nordic unionization rates are much higher than in the US, and collective bargaining agreements are widely used across industries to a much greater degree. While Nordic countries have greater worker protections, Nordic workers earn a lower share of GDP than in the US.

The Gini coefficient is one way to measure the extent to which Nordic countries redistribute income. While Nordic inequality of *earned* income isn't that different than the US, once taxes and transfers are applied, Nordic inequality falls sharply. After the impact of taxes and transfers, Nordic Gini coefficients are among the lowest in the world, and their poverty rates are less than half of US levels.





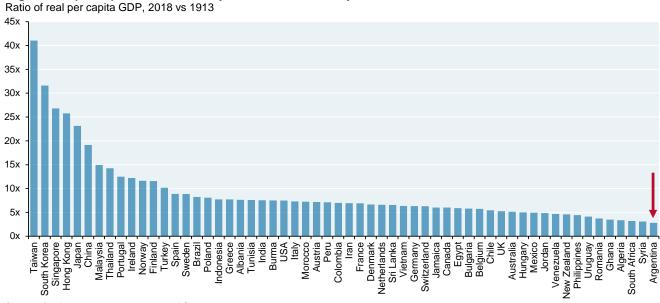




# Argentina's fall from grace, 1913 to 2018

There are two ways to look at Argentina's decline relative to the rest of the world since the early 1900's. The first shows the ratio of real per capita GDP in 2018 vs the same measure in 1913. Argentina's ratio barely rose, and is the lowest ratio of all countries for which data is available for both years.

# Argentina's per capita GDP has barely doubled in over 100 years



Source: Conference Board, University of Groningen, J.P. Morgan Asset Management. 2018.

The next method illustrates how Argentina used to be among the richest nations in the world, and how far it has fallen. The x axis shows percentile of per capita GDP in 1913, while the y axis shows the same measure in 2018. All countries below the diagonal line have seen their rankings fall, while those above the line have seen their rankings improve. The farther the distance from the diagonal line, the more things have changed; Argentina's decline from the 83<sup>rd</sup> percentile in 1913 to the 40<sup>th</sup> in 2018 is the largest decline on the chart.

### Reversals of fortune: changes in per capita GDP rankings since 1913



Source: Conference Board, University of Groningen, J.P. Morgan Asset Management







### **Acronyms**

FDI: Foreign direct investment; GIIDS: Graduate Institute of International and Development Studies; ILO: International Labor Organization; IMF: International Monetary Fund; IRENA: International Renewable Energy Agency; SIPRI: Stockholm International Peace Research Institute: VAT: Value Added Tax

#### IMPORTANT INFORMATION

This material is for information purposes only. The views, opinions, estimates and strategies expressed herein constitutes Michael Cembalest's judgment based on current market conditions and are subject to change without notice, and may differ from those expressed by other areas of JPMorgan Chase & Co. ("JPM"). This information in no way constitutes J.P. Morgan Research and should not be treated as such.

Non-Reliance: Certain information contained in this material is believed to be reliable; however, JPM does not represent or warrant its accuracy, reliability or completeness, or accept any liability for any loss or damage (whether direct or indirect) arising out of the use of all or any part of this material. No representation or warranty should be made with regard to any computations, graphs, tables, diagrams or commentary in this material, which are provided for illustration/reference purposes only. JPM assumes no duty to update any information in this material in the event that such information changes. Any projected results and risks are based solely on hypothetical examples cited, and actual results and risks will vary depending on specific circumstances. Forward-looking statements should not be considered as guarantees or predictions of future events.

Nothing in this document shall be construed as giving rise to any duty of care owed to, or advisory relationship with, you or any third party. Nothing in this document shall be regarded as an offer, solicitation, recommendation or advice (whether financial, accounting, legal, tax or other) given by JPM and/or its officers or employees, irrespective of whether or not such communication was given at your request. JPM and its affiliates and employees do not provide tax, legal or accounting advice. You should consult your own tax, legal and accounting advisors before engaging in any financial transactions.

General Risks & Considerations: Any views, strategies or products discussed in this material may not be appropriate for all individuals and are subject to risks. Investors may get back less than they invested, and past performance is not a reliable indicator of future results. Asset allocation does not guarantee a profit or protect against loss. Nothing in this material should be relied upon in isolation for the purpose of making an investment decision. You are urged to consider carefully whether the services, products, asset classes (e.g. equities, fixed income, alternative investments, commodities, etc.) or strategies discussed are suitable to your needs. You must also consider the objectives, risks, charges, and expenses associated with an investment service, product or strategy prior to making an investment decision. For this and more complete information, including discussion of your goals/situation, contact your JPM representative.

JPM may hold a position for itself or our other clients which may not be consistent with the information, opinions, estimates, investment strategies or views expressed in this document. JPM or its affiliates may hold a position or act as market maker in the financial instruments of any issuer discussed herein or act as an underwriter, placement agent, advisor or lender to such issuer.

<u>Legal Entities and Regulatory Information</u>: In the **United States**, bank deposit accounts and related services, such as checking, savings and bank lending, are offered by **JPMorgan Chase Bank. N.A.** Member FDIC.

JPMorgan Chase Bank, N.A. and its affiliates (collectively "JPMCB") offer investment products, which may include bank managed accounts and custody, as part of its trust and fiduciary services. Other investment products and services, such as brokerage and advisory accounts, are offered through J.P. Morgan Securities LLC ("JPMS"), a member of FINRA and SIPC. Annuities are made available through Chase Insurance Agency, Inc. (CIA), a licensed insurance agency, doing business as Chase Insurance Agency Services, Inc. in Florida. JPMCB, JPMS and CIA are affiliated companies under the common control of JPMorgan Chase & Co. Products not available in all states.

In Luxembourg this material is issued by J.P. Morgan Bank Luxembourg S.A (JPMBL), with registered office at European Bank and Business Centre, 6 route de Treves, L-2633, Senningerberg, Luxembourg. R.C.S Luxembourg B10.958. Authorised and regulated by Commission de Surveillance du Secteur Financier (CSSF) and jointly supervised by the European Central Bank (ECB) and the CSSF. J.P. Morgan Bank Luxembourg S.A. is authorized as a credit institution in accordance with the Law of 5th April 1993. In the **United Kingdom**, this material is issued by J.P. Morgan Bank Luxembourg S.A. London Branch. Prior to Brexit, (Brexit meaning that the UK leaves the European Union under Article 50 of the Treaty on European Union, or, if later, loses its ability to passport financial services between the UK and the remainder of the EEA), J.P. Morgan Bank Luxembourg S.A- London Branch is subject to limited regulation by the Financial Conduct Authority and the Prudential Regulation Authority. Details about the extent of our regulation by the Financial Conduct Authority and the Prudential Regulation Authority are available from us on request. In the event of Brexit, in the UK, J.P. Morgan Bank Luxembourg S.A-London Branch is authorised by the Prudential Regulation Authority, subject to regulation by the Financial Conduct Authority and limited regulation by the Prudential Regulation Authority. Details about the extent of our regulation by the Prudential Regulation Authority are available from us on request. In **Spain**, this material is distributed by J.P. Morgan Bank Luxembourg S.A., Sucursal en España, with registered office at Paseo de la Castellana, 31, 28046 Madrid, Spain, J.P. Morgan Bank Luxembourg S.A., Sucursal en España is registered under number 1516 within the administrative registry of the Bank of Spain and supervised by the Spanish Securities Market Commission (CNMV). In Germany, this material is distributed by J.P. Morgan Bank Luxembourg S.A., Frankfurt Branch, registered office at Taunustor 1 (TaunusTurm), 60310 Frankfurt, Germany, jointly supervised by the Commission de Surveillance du Secteur Financier (CSSF) and the European Central Bank (ECB), and in certain areas also supervised by the Bundesanstalt für Finanzdienstleistungsaufsicht (BaFin). In Italy, this material is distributed by J.P. Morgan Bank Luxembourg S.A- Milan Branch, registered office at Via Cantena Adalberto 4, Milan 20121, Italy and regulated by Bank of Italy and the Commissione Nazionale per le Società e la Borsa (CONSOB). . In addition, this material may be distributed by JPMorgan Chase Bank, N.A. ("JPMCB"), Paris branch, which is regulated by the French banking authorities Autorité de Contrôle Prudentiel et de Résolution and Autorité des Marchés Financiers or by J.P. Morgan (Suisse) SA, which is regulated in Switzerland by the Swiss Financial Market Supervisory Authority (FINMA).

In Hong Kong, this material is distributed by JPMCB, Hong Kong branch. JPMCB, Hong Kong branch is regulated by the Hong Kong Monetary Authority and the Securities and Futures Commission of Hong Kong. In Hong Kong, we will cease to use your personal data for our marketing purposes without charge if you so request. In Singapore, this material is distributed by JPMCB, Singapore branch. JPMCB, Singapore branch is regulated by the Monetary Authority of Singapore. Dealing and advisory services and discretionary investment management services are provided to you by JPMCB, Hong Kong/Singapore branch (as notified to you). Banking and custody services are provided to you by JPMCB Singapore Branch. The contents of this document have not been reviewed by any regulatory authority in Hong Kong, Singapore or any other jurisdictions. For materials which constitute product advertisement under the Securities and Futures Act and the Financial Advisers Act, this advertisement has not been reviewed by the Monetary Authority of Singapore. You are advised to exercise caution in relation to this document. If you are in any doubt about any of the contents of this document, you should obtain independent professional advice.

With respect to countries in **Latin America**, the distribution of this material may be restricted in certain jurisdictions. We may offer and/or sell to you securities or other financial instruments which may not be registered under, and are not the subject of a public offering under, the securities or other financial regulatory laws of your home country. Such securities or instruments are offered and/or sold to you on a private basis only. Any communication







by us to you regarding such securities or instruments, including without limitation the delivery of a prospectus, term sheet or other offering document, is not intended by us as an offer to sell or a solicitation of an offer to buy any securities or instruments in any jurisdiction in which such an offer or a solicitation is unlawful. Furthermore, such securities or instruments may be subject to certain regulatory and/or contractual restrictions on subsequent transfer by you, and you are solely responsible for ascertaining and complying with such restrictions. To the extent this content makes reference to a fund, the Fund may not be publicly offered in any Latin American country, without previous registration of such fund's securities in compliance with the laws of the corresponding jurisdiction. Public offering of any security, including the shares of the Fund, without previous registration at Brazilian Securities and Exchange Commission – CVM is completely prohibited. Some products or services contained in the materials might not be currently provided by the Brazilian and Mexican platforms.

J.P. Morgan Chase Bank, N.A. (JPMCBNA) (ABN 43 074 112 011/AFS Licence No: 238367) is regulated by the Australian Securities and Investment Commission and the Australian Prudential Regulation Authority. Material provided by JPMCBNA in Australia is to "wholesale clients" only. For the purposes of this paragraph the term "wholesale client" has the meaning given in section 761G of the Corporations Act 2001 (Cth). Please inform us if you are not a Wholesale Client now or if you cease to be a Wholesale Client at any time in the future. JPMS is a registered foreign company (overseas) (ARBN 109293610) incorporated in Delaware, U.S.A. Under Australian financial services licensing requirements, carrying on a financial services business in Australia requires a financial service provider, such as J.P. Morgan Securities LLC (JPMS), to hold an Australian Financial Services Licence (AFSL), unless an exemption applies. JPMS is exempt from the requirement to hold an AFSL under the Corporations Act 2001 (Cth) (Act) in respect of financial services it provides to you, and is regulated by the SEC, FINRA and CFTC under US laws, which differ from Australian laws. Material provided by JPMS in Australia is to "wholesale clients" only. The information provided in this material is not intended to be, and must not be, distributed or passed on, directly or indirectly, to any other class of persons in Australia. For the purposes of this paragraph the term "wholesale client" has the meaning given in section 761G of the Act. Please inform us immediately if you are not a Wholesale Client now or if you cease to be a Wholesale Client at any time in the future. This material has not been prepared specifically for Australian investors. It:

- may contain references to dollar amounts which are not Australian dollars;
- may contain financial information which is not prepared in accordance with Australian law or practices;
- may not address risks associated with investment in foreign currency denominated investments; and
- does not address Australian tax issues.

References in this report to "J.P. Morgan" are to JPMorgan Chase & Co., its subsidiaries and affiliates worldwide.

This material is intended for your personal use and should not be circulated to or used by any other person, or duplicated for non-personal use, without our permission. If you have any questions or no longer wish to receive these communications, please contact your J.P. Morgan representative.

© 2019 JPMorgan Chase & Co. All rights reserved.